
PRODUCT DATA SHEET





PRODUCT CODE

CASFBC1000

RANGE Clear 6

DESCRIPTION Clear 6 Side Panel 1000 Brushed Brass

WEBSITE LINK Click Here

Side panel

975-990mm

CATEGORY	Showering	HANDING SHOWERING	Universal
WARRANTY DETAILS	Lifetime	GLASS THICKNESS	6mm
COLOUR	Brushed Brass	EASY CLEAN	Yes
FINISH APPLICATION	Anodised	MAGNETIC DOOR STRIP	PS No
PRIMARY MATERIAL	Glass	POWER SHOWER PROC	DF Yes
INSTALL TYPE	Wall Mounted	NUMBER OF DOORS	1
PRODUCT WIDTH MM	975	SOFT CLOSING DOORS	No
PRODUCT HEIGHT MM	1950	SAFETY GLASS	Yes
PRODUCT NET WEIGHT KG	31	REMOVABLE SEALS	No
STANDARDS	EN14428	QUICK RELEASE ROLLE	RS No
		WET ROOM COMPATIBL	.E Yes

DOOR A INFORMATION

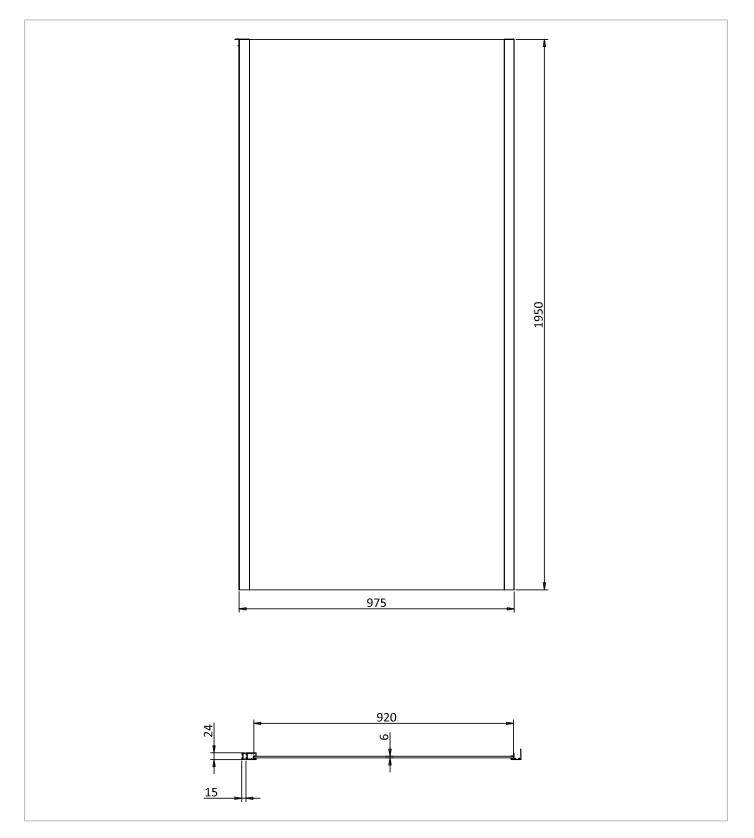
DOOR ADJUSTMENT

Bathroom Brands Group



TECHNICAL DIMENSIONS

Dimensions in mm unless otherwise specified. Tolerances (per material type) apply.

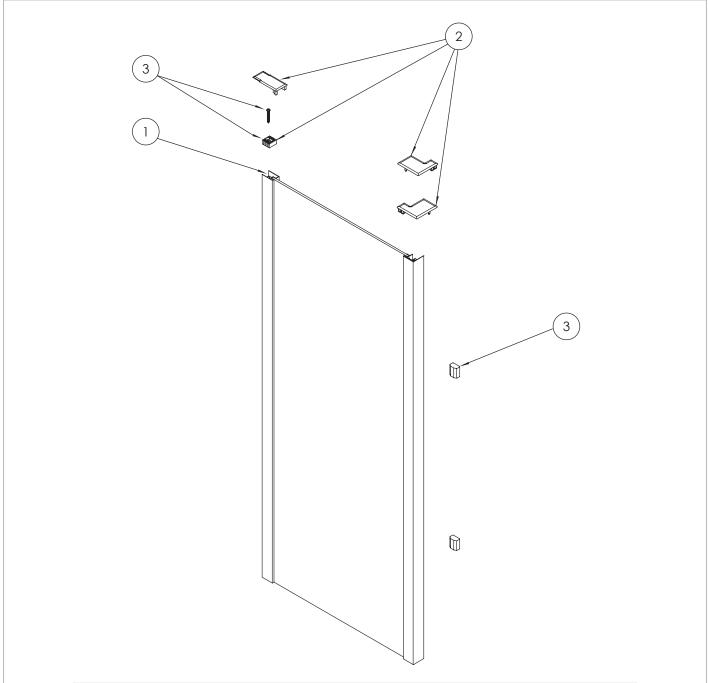


Bathroom Brands Group



SPARES LIST

Only the parts labelled are available as spares.



NUMBER	PART CODE	DESCRIPTION	
1	ET0000031	Clear 6 Locking Levers	
2	CA600017	Clear Side Panel Parts AB AC AD AE	
3	CASIDEPACKF	Clear 6 Install Pack Side Panel Br Brass	

Bathroom Brands Group